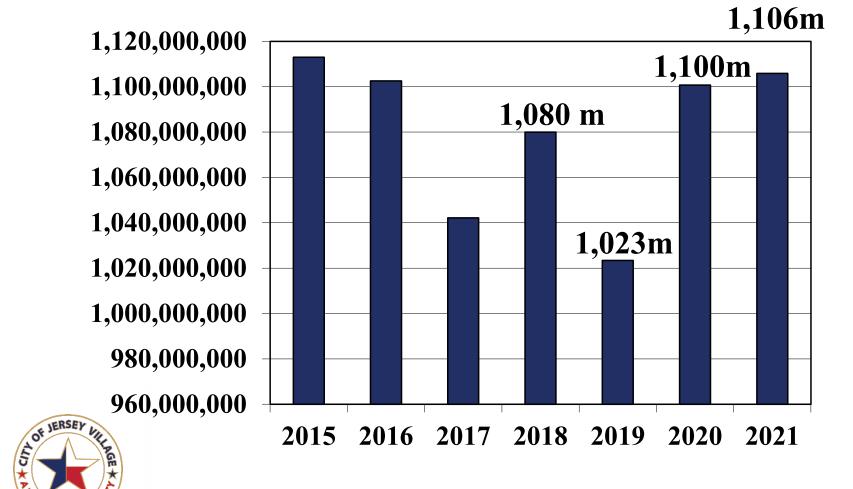
## City of Jersey Village Property Tax Rate Fiscal Year 2021-2022



# **Property Values**



S STAR CON

#### **Historical Assessed Valuation**

2015	1,113.0
2016	1,103.0
2017	1,042.0
2018	1,080.0
2019	1,023.0
2020	1,100.0
2021	1,106.0



#### **Tax Rates**

- Current
- No New Revenue
- Voter-Approval
- De Minimis
- Historical

0.723466 0.691336 0.888379 0.743566 0.7425



### **No New Revenue Rate**

The no-new-revenue tax rate is generally equal to the last year's taxes divided by the current taxable value of properties that were also on the tax roll the previous year.



# **Voter-Approval Tax Rate**

The voter-approval tax rate provides cities and counties with about the same amount of tax revenue it spent the previous year for dayto-day operations plus an extra three and a half percent for operations and sufficient funds to pay debts in the coming year.



<b>Property Tax Rate</b> (per \$100)				
	2020-2021	Voter Approval Rate	Historical Rate	
Debt Service	0.132072	0.131562	0.131562	
Operations & Maintenance	0.591394	0.756817	0.610938	
TOTAL	0.72346	0.888379	0.7425	



<b>Property Tax Revenue</b>				
	2020-2021	Voter Approval Rate	Historical Rate	
Debt Service	1.453m	1.455m	1.455m	
Operations & Maintenance	6.509m	8.370m	6.756m	
TOTAL	7.962m	9.825m	8.211m	



## Definitions

Operations & Maintenance Rate:
Salaries, Supplies, Day to Day Operations

Debt Service:

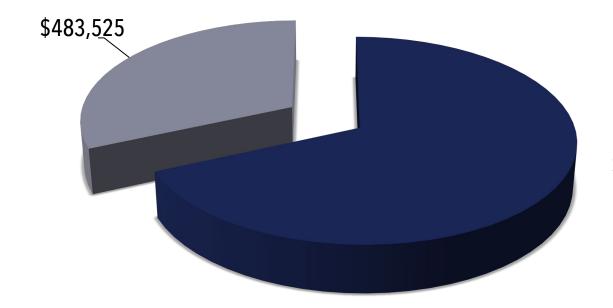
Interest and Principal on bonds and other debt secured by Property Tax



<b>Historical Tax Rate</b>		
2014	.74250	
2015	.74250	
2016	.74250	
2017	.74250	
2018	.74250	
2019	.74250	
2020	.723466	



## FY 21-22 Debt Service Payments

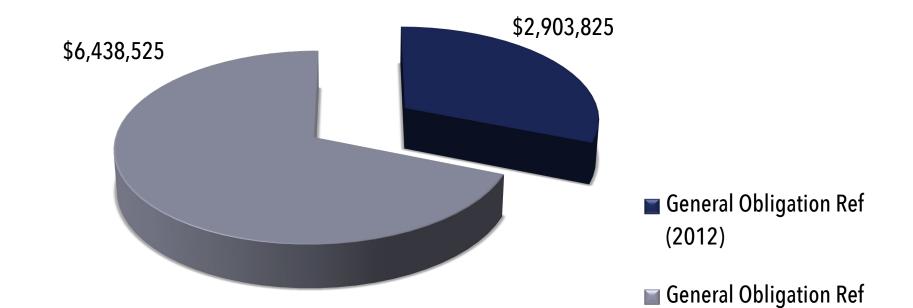


\$1,043,325

- General Oblig Ref (2012)
- General Oblig Ref (2016)



## **TOTAL DEBT SERVICE**



(2016)

